

IR Report Series Vol. 200, No. 007 November 2, 2020

Retention of Graduate Students Fall 2019 to Fall 2020

Executive Summary

This report tracks the enrollment patterns of graduate students enrolled in the Fall 2019 term. Using the Banner system, students were classified as enrolled, not enrolled, or graduated for Fall 2020. Those classified as gra(ed)2c (f)-dM4ou(as g)12 (nr)-4s41.2 Tm [(Re)-4.Hc 0.009 ll.3.61.141n.t 3351(ed)2cie7he Fa,o. 0.

Of the

	Fall	Fall 2019							
Living Arrangements	Enr	olled	Enrolled		Not Enro	olled	Gradu	ated	
Living Analigements	N	col %	N						
	1								

	Fall	2019			Fall	2020				
Major	Enro	olled	Enro	olled	Not Er	nrolled	Grad	uated		
iviajoi	N	col %	N	row %	N	row %	N	row %	Cohort Less Graduates	Retention Rate
Counselor Education	5	0	4	80.0			1	20.0	4	100.0
Educational Diagnostician Cert	1	0			1	100.0			1	0.0
Liberal Arts	12	1	4	33.3	1	8.3	7	58.3	5	80.0
icensed Prof. Counselor	2	0	1	50.0	1	50.0			2	50.0
icensed Spec. School Psyc.	4	0	2	50.0	2	50.0			4	50.0
Counseling	17	2	4	23.5	4	23.5	9	52.9	8	50.0
Accounting	4	0	2	50.0	1	25.0	1	25.0	3	66.7
Pastoral Counseling	3	0		<u></u>	1	33.3	2	66.7	1	0.0
Management & Entrepreneurship	8	1	1	12.5	5	62.5	2	25.0	6	16.7
Marriage and Family Therapy	16	1	12	75.0	4	25.0			16	75.0
lursing	140	13								

	Fall	2019			Fall	2020				
Sex	Enro	olled	Enrolled		Not Enrolled		Graduated			
Sex	N	col %	N	row %	N	row %	N	row %	Cohort Less Graduates	Retention Rate
Male	206	29	93	45.1	42	20.4	71	34.5	135	68.9
Female	500	71	241	48.2	92	18.4	167	33.4	333	72.4
AII	706	100	334	47.3	134	19.0	238	33.7	468	71.4
	Fall	2019			Fall	2020				
Ethnicity	Enro	olled	Enro	olled	Not Er	nrolled	Gradi	uated		
Ethnicity	N	col %	N	row %	N	row %	N	row %	Cohort Less Graduates	Retention Rate
African American/Black	272	39	133	48.9	65	23.9	74	27.2	198	67.2
Asian	46	7	21	45.7	9	19.6	16	34.8	30	70.0
Hispanic	144	20	75	52.1	22	15.3	47	32.6	97	77.3
White	209	30	92	44.0	31	14.8	86	41.1	123	74.8
Two or More Races	20	3	8	40.0	6	30.0	6	30.0	14	57.1
Ethnicity Unknown	15	2	5	33.3	1	6.7	9	60.0	6	83.3
All	706	100	334	47.3	134	19.0	238	33.7	468	71.4
	Fall	2019			Fall	2020				
	Enro	olled	Enro	olled	Not Er	nrolled	Gradi	uated		
Minority Status	N	col %	N	row %	N	row %	N	row %	Cohort Less Graduates	Retention Rate
Minority		68	237	49.2		21.2				

		Fall 2019								
Living	a Arrangamenta	Enre	olled	Enre	olled	Not Er	nrolled	Grad	uated	
LIVIIIĆ	g Arrangements									
		N	col %	N	row %	N	row %	N	row %	

	Fall	2019			Fall	2020					
Cumulative GPA at End of	Enro	olled	Enro	olled1	Not Er	nrolled	Grad	uated		1TjET	0569 0. 569s%5[99 p
Spring 2019-20	N	col %	N	row %	N	row %	N	row %	Cohort Less Graduates	Retention Rate	
No GPA	157	22	16	10.2	70	44.6	71	45.2	86	18.6	
0.50 - 0.99	4	1	1	25.0	3	75.0			4	25.0	
1.00 - 1.49	1	0			1	100.0			1	0.0	
1.50 - 1.99	4	1	1	25.0	3	75.0			4	25.0	
2.00 - 2.49	5	1	4	80.0	1	20.0			5	80.0	
2.50 - 2.99	12	2	7	58.3	4	33.3	1	8.3	11	63.6	
3.00 - 3.49	92	13	56	60.9	19	20.7	17	18.5	75	74.7	
3.50 - 4.00	431	61	249	57.8	33	7.7	149	34.6	282	88.3	
All	706	100	334	47.3	134	19.0	238	33.7	468	71.4	

		Fall	2019			Fa	II 2020				
Cuml. GPA by (Class	Enr	Enrolled		Enrolled		Not Enrolled		luated		
Cuilli. GPA by C	∪Id55	N	col %	N	row %	N	row %	N	row %	Cohort Less Graduates	Retention Rate
Graduate	No GPA	154	22	15	9.7	68	44.2	71	46.1	83	18.1
	0.50 - 0.999	4	1	1	25.0	3	75.0			4	25.0
	1.00 - 1.49	1	0								

	Fall 2019									
Commuting Distance		olled	Enro	olled		2020 nrolled	Grad	uated		
(one way)	N	col %	N	row %	N	row %	N	row %	Cohort Less Graduates	Retention Rate
0-5 miles	90	13	43	47.8	19	21.1	28	31.1	62	69.4
5-15 miles	298	43	147	49.3	56	18.8	95	31.9	203	72.4
16-20 miles	98	14	41	41.8	16	16.3	41	41.8	57	71.9
21-40 miles	151	22	77	51.0	30	19.9	44	29.1	107	72.0
40+ miles	3	0	1	33.3	1	33.3	1	33.3	2	50.0
Unknown	47	7	15	31.9	11	23.4	21	44.7	26	57.7
All	687	100	324	47.2	133	19.4	230	33.5	457	70.9

	Fall	2019	Fall 2020							
	Enrolled		Enro	olled	Not Er	rolled	Graduated			
Major	N	col %	N	row %	N	row %	N	row %	Cohort Less Graduates	Retentior Rate
Undeclared	1	0			1	100.0			1	0.0
Post-Bacc w / Certification	13	2	5	38.5	8	61.5			13	38.5
Apologetics	6	1	3	50.0			3	50.0	3	100.0
Studio Art	20	3	11	55.0			9	45.0	11	100.0
Biblical Languages	5	1			2	40.0	3	60.0	2	0.0
Business Administration	69	10	27	39.1	18	26.1	24	34.8	45	60.0
Classics & Early Christianity	6	1	1	16.7	2	33.3	3	50.0	3	33.3
Christian Counseling	18	3	9	50.0	5	27.8	4	22.2	14	64.3
Christian Leadership	11	2	5	45.5	2	18.2	4	36.4	7	71.4
Curr. and Instruc.w/Spec.in IT	2	0	1	50.0			1	50.0	1	100.0
Clinical Mental Health Counsel	59	8	41	69.5	8	13.6	10	16.9	49	83.7

	Fall	2019			Fall	2020				
Maian	Enrolled		Enro	Enrolled		Not Enrolled		uated		
Major	N	col %	N	row %	N	row %	N	row %	Cohort Less Graduates	Retention Rate
Licensed Prof. Counselor	2	0	1	50.0	1	50.0			2	50.0
Licensed Spec. School Psyc.	4	1	2	50.0	2	50.0			4	50.0
Counseling	17	2	4	23.5	4	23.5	9	52.9	8	50.0
Accounting	4	1	2	50.0	1	25.0	1	25.0	3	66.7
Pastoral Counseling	1	0					1	100.0	0	
Management & Entrepreneurship	8	1	1	12.5	5	62.5	2	25.0	6	16.7

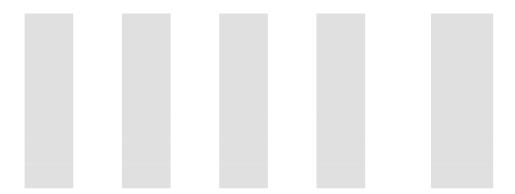
	Fall	2019		Fall 2020						
Citizenship Status	Enr	Enrolled		Enrolled		nrolled	Graduated			
Oluzoriship Status	N	col %	N	row %	N					

	Fall 2019 Fall 2020									
Continue 2010 20 Tours CDA	Enrolled		Enrolled		Not Enrolled		Graduated			
Spring 2019-20 Term GPA	N	col %	N	row %	N	row %	N	row %	Cohort Less Graduates	Retention Rate
No GPA	118	29	13	11.0	59	50.0	46	39.0	72	18.1
0.00 - 0.49	13	3	2	15.4	10	76.9	1	7.7	12	16.7
1.50 - 1.99	2	0			2	100.0			2	0.0
2.00 - 2.49	2	0	2	100.0						

	Fall 2019		Fall 2020	
Cuml. GPA by Class	Enrolled	Enrolled	Not Enrolled	Graduated
Cuilli. GPA by Class				


	Fall 2019								
Sex	Enrolled		Enrolled		Not Enrolled		Graduated		
Jex	N	col %	N	row %	N	row %	N	row %	

	Fall 2019									
Citizonahin Status	Enro	nrolled		Enrolled		Not Enrolled		uated		
Citizenship Status	N	col %	N	row %	N	row %	N	row %	Cohort Less Graduates	Retention Rate
U.S. Citizen	374	93	251	67.1	112	29.9	11	2.9	363	69.1
Resident Alien	7	2	4	57.1						




	Fall	2019			Fall	2020				
	Enro	olled	Enr	olled	Not E	nrolled	Grad	uated		
Major	N	col %	N	row %	N	row %	N	row %	Cohort Less Graduates	

	Fall 2019				Fall 2020						
Main	Enrolled		Enro	Enrolled		Not Enrolled		uated			
Major	N	col %	N	row %	N	row %	N	row %	Cohort Less Graduates	Retention Rate	
Nursing	41	10	31	75.6	10	24.4			41	75.6	
Philosophy	8	2	4	50.0	4	50.0			8	50.0	
Prof. School Counseling	1	0			1	100.0			1	0.0	
Psychology	34	8	27	79.4	7	20.6			34	79.4	
Theological Studies	11	3	6	54.5	4	36.4	1	9.1	10	60.0	
All	406	100	270	66.5	122	30.0	14	3.4	392	68.9	



	Fall	2019			Fall	2020				
Major	Enre	olled	Enr	olled	Not Er	nrolled	Grad	uated		
Major	N	col %	N	row %	N	row %	N	row %	Cohort Less Graduates	Retention Rate
Psychology										

	Fall	2019	Fall 2020							
Spring 2019-20 Term GPA	Enrolled		Enrolled		Not Enrolled		Graduated			
									Cohort	
	N	col %	N	row %	N	row %	N	row %		



	Fall	2019			Fall	2020				
Sex	Enro	olled	Enro	olled	Not Er	rolled	Gradi	uated		
Sex	N	col %	N	row %	N	row %	N	row %	Cohort Less Graduates	Retention Rate
Male	166	24	59	35.5	22	13.3	85	51.2	81	72.8
Female	536	76	190	35.4	87	16.2	259	48.3	277	68.6
All	702	100	249	35.5	109	15.5	344	49.0	358	69.6

	Fall	2019			Fall	2020				
Ethnicity	Enro	olled	Enro	olled	Not Er	nrolled	Grad	uated		
Enuncity	N	col %	N	row %	N	row %	N	row %	Cohort Less Graduates	Retention Rate
African American/Black	239	34	83	34.7	46	19.2	110	46.0	129	64.3
Asian	46	7	14	30.4	7	15.2	25	54.3	21	66.7
Hispanic	137	20	57	41.6	17	12.4	63	46.0		

	Fall	2019			Fall	2020				
Citizanahin Status	Enro	olled	Enro	olled	Not Er	nrolled	Gradi	uated		
Citizenship Status	N	col %	N	row %	N	row %	N	row %	Cohort Less Graduates	Retention Rate
U.S. Citizen	571		212		86	15.1	273	47.8	298	71.1
Resident Alien	27	4	11	40.7	6	22.2	10	37.0	17	64.7
International	38	6	14	36.8	5	13.2	19	50.0	19	73.7
•	•									

	Fall	2019			Fall 2	2020			
Academic Status	Enro	olled	Enr	olled	Not En	rolled	Graduate	d	
Academic Status	N	col %	N						

	Fall	2019			Fall	2020				
Commuting Distance	Enro	olled	Enro	olled	Not Er	nrolled	Grad	uated		
(one way)	N	col %	N	row %	N	row %	N	row %	Cohort Less Graduates	Retention Rate
0-5 miles	80	12	27	33.8	13	16.3	40	50.0	40	67.5
5-15 miles	248	36	91	36.7	37	14.9	120	48.4	128	

	Fall	2019			Fall	2020				
	Enro	olled	Enr	olled	Not E	nrolled	Grad	uated		
Major	N	col %	N	row %	N	row %	N	row %	Cohort Less Graduates	Retentio Rate
Indeclared	1	0								

	Fall	2019			Fall	2020				
Maian	Enro	olled	Enro	olled	Not Er	rolled	Gradi	uated		
Major	N	col %	N	row %	N	row %	N	row %	Cohort Less Graduates	Retention Rate
Licensed Prof. Counselor	2	0	1	50.0	1	50.0			2	50.0
Licensed Spec. School Psyc.	1	0	1	100.0					1	100.0
Counseling	17	2	4	23.5	4	23.5	9	52.9	8	50.0
Accounting	4	1	2	50.0	1	25.0	1	25.0	3	66.7
Pastoral Counseling	3	0			1	33.3	2	66.7	1	0.0
Marriage and Family Therapy	8	1	7	87.5	1	12.5			8	87.5
Nursing	99	14	22	22.2	22	22.2	55	55.6	44	50.0
Philosophy	4	1					4	100.0	0	
Psychology	64	9	34	53.1	6	9.4	24	37.5	40	85.0
Reading	8	1	2	25.0	2	25.0	4	50.0	4	50.0
Theology	1	0	1	100.0					1	100.0
Theological Studies	29	4	5	17.2	5	17.2	19	65.5	10	50.0
All	702	100	249	35.5	109	15.5	344	49.0	358	69.6


	Fall 2019	Fall 2020		
Sex				

	Fall 2019	Fall 2020		
Citizenship Status				
			_	

	Fall 2019	Fall 2020		
Academic Status				

	i									
	Fall	2019			Fall	2020				
Commuting Distance	Enro	olled	Enro	olled	Not E	nrolled	Grad	uated		
(one way)	N	col %	N	row %	N	row %	N	row %	Cohort Less Graduates	Retention Rate
0-5 miles	61									

	Fall	2019			Fall	2020			
Major	Enro	olled	Enro	olled	Not Er	nrolled	Gradu	ated	
iviajoi	N	col %	N	row %					



	Fall	2019			Fall	2020				
Spring 2010 20 Torm CDA	Enro	olled	Enro	olled	Not Er	nrolled	Grad	uated		
Spring 2019-20 Term GPA	N	col %	N	row %	N	row %	N	row %	Cohort Less Graduates	Retention Rate
3.50 - 4.00	138	57	63	45.7	13	9.4	62	44.9	76	82.9
All	241	100	79	32.8	46	19.1	116	48.1	125	63.2

	Fall	2019			Fall	2020				
Cumulative GPA at End of	Enro	olled	Enro	olled	Not Er	nrolled	Grad	uated		
Spring 2019-20	N	col %	N	row %	N	row %	N	row %	Cohort Less Graduates	Retention Rate
No GPA	80	33	7	8.8	27	33.8	46	57.5	34	20.6
3.50 - 4.00	140	58	61	43.6	15	10.7	64	45.7	76	80.3
2.50 - 2.99	5	2	2	40.0	3					

	Fall 2019 Enrolled		Fall 2020						
Major			Enrolled		Not Enrolled		Graduated		
ejo.	N	col %	N	row %	N	row %	N	row %	